

ReadyWrap[™] Clinically effective¹ and easy-to-use^{2,3} adjustable compression wrap

ReadyWrap[™]

Adjustable compression garments for patients with venous and lymphatic diseases.

ReadyWrap[™] Clinically-effective¹ and easy-to-use^{2,3} adjustable compression wrap

ReadyWrap is an adjustable variable compression wrap that provides patients and their caregivers an easy-to-use solution to support wound healing and oedema management.¹ This wrap provides clinically-effective compression therapy while supporting patient compliance with its unique alternating strapping system. With ReadyWrap, you can be certain your patients will have an effective and comfortable garment that easily adjusts to their limb and donning abilities.

Why choose ReadyWrap

ReadyWrap is better for patients

Easy to use², with colour-coded VELCRO[®] brand fasteners

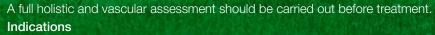
- front-fastening short straps aid patient application and readjustment^{2,3}
- overlapping straps minimise user application error and can prevent undue loss of pressure if the patient does not apply the product perfectly¹
- Iow-profile design, allowing patients to wear their usual footwear⁴
- all products are available in black or beige

ReadyWrap is clinically effective Short stretch properties⁵ – Therapeutic working and tolerable lower resting pressure

- positive outcomes for leg ulcers^{2,3,6} and lymphoedema³ patients
- effective in the management of recurrent swelling (oedema) and ulceration⁶
- excellent SSI of between 16 and 23, similar to inelastic bandages⁵
- 50% overlapping straps prevent gapping and can accommodate changing limb circumference to contain and control oedema^{3,6}

ReadyWrap is cost-effective ReadyWrap can provide cost savings associated with⁷⁻¹¹:

- time saved due to quicker and easier application of the device, in comparison to compression bandages
- reduced use of bandaging materials ReadyWrap can be washed and reused over a period of six months
- can be easily applied by the patient or their carer
- can reduce the need for clinic visits due to self-care at home



Kar Decision and the States

- Lymphoedema
- Chronic oedema
- Venous disease

Precautions

ABPI <0.8 – compression therapy should only be used under strict medical or vascular specialist supervision. Not suitable for ankle circumference of less than 18 cm unless padding is used to increase the ankle circumference to 18 cm or more. This system may be unsuitable where there is heavy exudate and for large wounds.



Bilateral design contours to both left and right arms

	Circumfe	rence (cm)		Length (cm)	RI	EF
	Wrist (cC)	Elbow (cE)	Axila (cG)	(IC-G)	Beige	Black
				Short (up to 43cm)	104514	104515
Small	13.5-17	19-26	22-29	Average (up to 46cm)	104516	104517
				Tall (up to 49.5cm)	104518	104519
				Short (up to 43cm)	104508	104509
Medium	15.5-20	24-33	26-36	Average (up to 46cm)	104510	104511
				Tall (up to 49.5cm)	104512	104513
				Short (up to 43cm)	104502	104503
Large	17.5-23	29-40	31-43	Average (up to 46cm)	104504	104505
				Tall (up to 49.5cm)	104506	104507
				Short (up to 43cm)	104520	104521
X-Large	17.5-23	30-43	36-50	Average (up to 46cm)	104522	104523
				Tall (up to 49.5cm)	104524	104525




ReadyWrap Gauntlet

- Provides coverage of the wrist and hand
- Left and right specific design contours more naturally to the hand.
- Built-in padding for palm and dorsum helps provide consistent compression over bony prominences
- Pocket design allows for foam pads to provide additional support
- Designed to overlap the ReadyWrap Arm garment to reduce gapping

	Circumfer	ence (cm)	Length (cm)		R	EF
	Palm (cA)	Wrist (cC)	(IA-C)		Beige	Black
Small	18-20	13.5-17.0	up to 12.5	Right	104498	104499
Sindli	10-20	13.3-17.0	up to 12.5	Left	104490	104491
Medium	20-22	15.5-20.0	up to 10 F	Right	104496	104497
Wealum	20-22	15.5-20.0	up to 13.5	Left	104488	104489
Lorgo	22-24	17.5-23.0	up to 14 F	Right	104494	104495
Large	22-24	17.0-23.0	up to 14.5	Left	104486	104487
V L orgo	04.06	19.5-26.0	up to 1E E	Right	104500	104501
X-Large	24-26	19.5-20.0	up to 15.5	Left	104492	104493





ReadyWrap Toes

- Unique design allows for adjustable toe girths
- Provides full foot coverage when paired with a ReadyWrap Foot unit
- Left and right specific design provides enhanced contouring

	Circumference (cm)		RI	EF
	Base of toes (cA)		Beige	Black
Small	18.0-20.4	Right	104416	104417
Small	10.0-20.4	Left	104406	104407
Medium	20.5-23.5	Right	104414	104415
Medium	20.0-23.0	Left	104404	104405
Lorgo	23.6-26.0	Right	104412	104413
Large	23.0-20.0	Left	104402	104403
X Lavas	00 1 00 5	Right	104418	104419
X-Large	26.1-28.5	Left	104408	104409
	00.0.01.0	Right	104420	104421
XX-Large	28.6-31.0	Left	104410	104411



ReadyWrap Foot

- Left and right specific design and medial dart enhance contouring
- Easy to don, two strap design fits inside most shoes
- Overlaps with ReadyWrap Calf and ReadyWrap Toe units to help prevent gapping

	Circumfer	ence (cm)	· Foot length		R	EF
	Anterior ankle/heel (cY)	Ankle (cB)	(cm) (IA-Y)		Beige	Black
Small	28-33	18-23	up to 21	Right	104436	104437
Sinai	20-33	10-23	up to 21	Left	104428	104429
Medium	30-38	20-28	up to 02	Right	104434	104435
Medium	30-36	20-20	up to 23	Left	104426	104427
Lorgo	35-43	25-33	up to 26	Right	104432	104433
Large	30-43	20-00	up to 26	Left	104424	104425
X Lorgo	40-48	30-38	up to 20	Right	104438	104439
X-Large	40-40	30-30	up to 29	Left	104430	104431



ReadyWrap Foot SL NEW

- Easy to fit in shoe with slim, tubular design
- Regular and Long lengths available to ensure coverage of the foot
- Left and right specific design to enhance contouring and improve fit
- Overlaps ReadyWrap Calf and ReadyWrap Toe units to help prevent gapping

	Circumfer	ence (cm)	Foot		R	EF
	Foot (cA¹)	Ankle (cB)	length (cm) (IA-Y)		Beige	Black
			16-19cm	Right	144425	144427
Small	21-24	18-23	(Regular)	Left	144424	144426
Small	21-24	10-23	19-22cm	Right	144429	144431
			(Long)	Left	144428	144430
			16-19cm	Right	144433	144435
Medium	05.00	19-22	(Regular)	Left	144432	144434
Medium	25-28	19-22	19-22cm	Right	144437	144439
			(Long)	Left	144436	144438
			16-19cm	Right	144441	144443
Lourse	00.00	25-33	(Regular)	Left	144440	144442
Large	29-32	20-33	19-22cm	Right	144445	144447
			(Long)	Left	144444	144446
			16-19cm	Right	144449	144451
V Lavaa	00.00	00.00	(Regular)	Left	144448	144450
X-Large	33-36	30-38	19-22cm	Right	144453	144455
			(Long)	Left	144452	144454



ReadyWrap Calf

- Can be worn with compression hosiery for additional support and protection
- Blocked spine reduces stretch and improves structural support
- Overlaps ReadyWrap Foot and ReadyWrap Knee garments to help prevent gapping

	Circumfer	ence (cm)	Length (cm)	RI	ĒF
	Ankle (cB)	Calf (cC)	(IB-D)	Beige	Black
Small	18-23	28-38	up to 30	104450	104451
Sinai	10-23	20-30	up to 35	104452	104453
Medium	20-28	33-43	up to 30	104446	104447
Medium	20-20	33-43	up to 35	104448	104449
Lorgo	25-33	38-48	up to 30	104442	104443
Large	20-00	30-40	up to 35	104444	104445
X-Large	30-38	43-58	up to 30	104454	104455
x-Large	30-36	43-56	up to 35	104456	104457
XX-Large	35-43	53-68	up to 30	104784	104785
∧∧-∟arge	33-43	00-00	up to 35	104786	104787



ReadyWrap Knee

- Easy, three-strap design provides a comfortable fit reducing pinching and high pressure points
- Overlaps ReadyWrap Calf and ReadyWrap Thigh to help prevent gapping

	Circumfer	rence (cm)	R	ĒF
	Below Knee (cD)	Above Knee (cE ¹)	Beige	Black
Small	28-38	38-48	104464	104465
Medium	33-43	45-58	104462	104463
Large	38-48	52-68	104460	104461
X-Large	43-58	59-78	104466	104467
XX-Large	53-68	66-88	104788	104789



ReadyWrap Thigh

- Low stretch material provides low resting and high working pressures from superior patella border to the groin
- Proximal strap helps accommodate straight and conical thighs
- Overlaps with the ReadyWrap Knee to help prevent gapping

	Circumfer	ence (cm)	Longth (om)	RI	ΞF
	Above Knee (cE ¹)	Groin (cG)	 Length (cm) (IE¹ - G) 	Beige	Black
Small	38-48	48-63	up to 25	104478	104479
Small	30-40	40-03	up to 30	104480	104481
Medium	45-58	58-73	up to 25	104474	104475
Wealum	40-00	00-73	up to 30	104476	104477
Lorgo	52-68	68-83	up to 25	104470	104471
Large	02-00	00-03	up to 30	104472	104473
V Lorgo	59-78	78-93	up to 25	104482	104483
X-Large	09-70	10-93	up to 30	104484	104485
XX Lorgo	66.99	88-103	up to 25	104790	104791
XX-Large	66-88	00-103	up to 30	104792	104793



ReadyWrap Extender Strap

- Provides an additional 10 cm to a standard ReadyWrap strap
- "Y" clamp design helps ensure a secure fit
- Compatible with ReadyWrap Calf, ReadyWrap Knee and ReadyWrap Thigh

	R	EF
	Beige	Black
One Size	304398	304399



ReadyWrap Liners

Select the ReadyWrap Liner which is closest to the equivalent ReadyWrap garment

- Each ReadyWrap lower limb garment (excluding ReadyWrap Toes) is supplied with a ReadyWrap Liner
- Additional liners can be purchased in pairs
- Designed to be used under ReadyWrap garments to protect skin
- Provide no therapeutic compression

For ReadyWrap below knee garments

	REF
	Black
Small	136795
Medium	136796
Large	136797
X-Large	136798


For ReadyWrap Thigh garments

	REF
	Black
Small	136800
Medium	136801
Large	136802
X-Large	136803
XX-Large	136804





Contact your ReadyWrap distributor for Measurement and Order Forms



	eadyWrap™ easurement and	Order Form			
	easurement and	Ordor Form			
		Older I Olli	۱		
Meas	to measure the arm: ure the arm in a supported and relaxed posit I. The measurement points refar to the follow			Circumference	
	inference points:		Longt		-
	widest width of the palm, just below the me	atacarpal phalangeal joints		IC-G	
	narrowest point of the wrist				
сE	around the elbow joint and into the crease			CE d	6
¢G	top of the arm, just below the axillary creas	8			
Leng					
IA-C	the length between point cA (widest width metacarbal phalanosal joints) and point cC			1	
ic o	the length between point eC (narrowest point eC)				$\langle \rangle$
10-0	and point cG (top of the arm, just below the			eC	2 k
NB	c = circumference, I = length			M-C	
ALIN					
	oth money unequete chould follow body costs	~		A	20
Al m	igth measurements should follow body contr assurements to be in centimetres (cm).	346.		0Å	-tu
	asurements to be in centimetres (cm).			oA	- J
				eA	f f
Write	assurements to be in centimetres (cm). your measurement results in the box adjace			CÅ.	f J
Write	asurements to be in centimetres (cm).			64	-
(C	assurements to be in centimetres (cm). your measurement results in the box adjace	ant to measuring point		1	f a
	assurements to be in centimetres (cm). your measurement results in the box adjace rder Information der Date: Pat	ant to measuring point		1	f f
C O B	assurements to be in certimetres (cm). your measurement results in the bex adjace refer Information der Date: Pat diert Phone:	int to measuring point		1	f f
C O B	assurements to be in centimetres (cm). your measurement results in the box adjace rder Information der Date: Pat	int to measuring point		1	f.
C O R O	assurements to be in certimetres (cm). your measurement results in the bex adjace refer Information der Date: Pat diert Phone:	int to measuring point	isation:	1	A
C O R O	assumments to be in centimetres (cm). your measumment results in the bex adjace rder Information der Date: Pat diert Phone:	int to measuring point int Name: Patient Email: Institution Organ	isation:	1	f.
	ideaurements to be in cardinatives (cm]. your measurement results in the box adjace reder Information des Date: Pat faire Phone: rician Name:	int to measuring point int Name: Patient Email: Institution Organ	isation:		f.
	ilizauramente to ba in continuitors (cm) your malaurament nauta in the box adjace refer Information dar Date: Pat der Ponte: nickin Phone: elikvery	int to measuring point int Name: Patient Email: Institution Organ	isation:	Ing Information	f.
	ideaurements to be in cardinatives (cm]. your measurement results in the box adjace reder Information des Date: Pat faire Phone: rician Name:	int to measuring point int Name: Patient Email: Institution Organ	isation:		f.
	ilizauramente to ba in continuitors (cm) your malaurament nauta in the box adjace refer Information dar Date: Pat der Ponte: nickin Phone: elikvery	int to measuring point int Name: Patient Email: Institution Organ	isation: Bit Bit	ling Information	
	exiserements to be in continuous (mi) your measurement results in the lease adjace refer Information are Date: Pat don't Proce: Pat der Date: Pat der Pate: Pat der Pat der Pat der Pate: Pat der Pat der Pate: Pat der	int to measuring point Sent Name: Patient Email: Naturd Email: Dirician Email:	Bill Acc	Ing Information	
	aixeements to be in continuines (m). your measurement results in the bear adjoct refer Information der Daix: Par der Phone: hicken Name elivery re	int to measuring point Sent Name: Patient Email: Naturd Email: Dirician Email:	Bill Bill Acc Car	ling Information	
	exiserements to be in continuous (mi) your measurement results in the lease adjace refer Information are Date: Pat don't Proce: Pat der Date: Pat der Pate: Pat der Pat der Pat der Pate: Pat der Pat der Pate: Pat der	int to measuring point Sent Name: Patient Email: Naturd Email: Dirician Email:	Bill Bill Acc Car	Ing Information	
	exisuements to be in continuous (mi) your measurement results in the lease adjace refer Information are Date: Pat don't Proce: Pat der Date: Pat existen Thore: Pat elivery Int deter:	int to measuring point Sent Name: Patient Email: Naturd Email: Dirician Email:	Bill Bill Acc Car	ling Information	
	exisuements to be in continuous (mi) your measurement results in the lease adjace refer Information are Date: Pat don't Proce: Pat der Date: Pat existen Thore: Pat elivery Int deter:	int to measuring point Sent Name: Patient Email: Naturd Email: Dirician Email:	Bill Bill Acc Car	ling Information	
	aliaconstate to be constructed perify or measurement state is in the set adjust refer information or from Piz ard for more Piz ard for more resum home elivery y Bite y Bite y bite bi	rt to measuring point for Name Patient Email Patient Email Orielase Email Orielase Email Patibodes Patibodes	Bill Bill Car Bip	Iing Information 00 04 12 12	
	alicentrate to be in ordentate proj. or measurement studie. In the best adjocts cellent information are Date ar	rf to measuring point and Name Patient Timet Patient Grissen Emet Grissen Emet Patiboole Reachything	Bill Bill Car Exp	Imp Information to: court # x	/
	aliaconstate to be constructed perify or measurement state is in the set adjust refer information or from Piz ard for more Piz ard for more resum home elivery y Bite y Bite y bite bi	rt to measuring point or Name: Patient Email: Patient Email: Patient Email: Patients:	Bill Bill Car Exp o Gauntiet (Iing Information 00 04 12 12	Quantity

To discover more about ReadyWrap[™] and additional resources, visit www.SupportforLife.com



For all queries relating to ReadyWrap as well as SwellSpots, Caresia, TributeNight or Exo products please contact your local distributor:

Sources:

- Ehmann, S; Bock, K. (2017). Critical evaluation of bandage alternative characteristics: a case series. EWMA Conference, Amsterdam, Netherlands.
- Hampton, S. (2016). The difficulty and the solution of compression therapy in a healed venous leg ulcer. Br J Community Nursing, 21(9), p34–p38.
- Ehmann, S. (2016). Multinational, pilot audit of a VELCRO adjustable compression wrap system for venous and lymphatic conditions. JWC, 25(9), p513–p520.
- 4) Robert de Klerk, District Nurse, Buurtzorg Zeeburg, Amsterdam NL; Jeanette Muldoon, Activa Healthcare Ltd., L&R UK. How can VELCRO Compression Systems contribute in Wound Management. Annual Meeting of the European Wound Management Association (EWMA), Amsterdam 3–5 May 2017.
- Muldoon, J.; Hampton, S. (2017). Validity, Interrater and Intra-rater reliability of an Adjustable Compression Device Application, SAWC, San Diego 2017.
- Bock, K.J. (2016). Adjustable compression wraps can prevent ulcer re-occurrence in phlebolymphedema; a case series. Poster presentation, SAWC, Austin 2016.
- Elvin, S. Cost efficacy of using Juxta CURESTM and UCSTM debridement cloths. Journal of Community Nursing, 2015; 29(2), p25–p28.
- Wigg, J; Lee, N. Redefining essential care in lymphoedema. Br J Community Nursing, 2014; 19: Chronic Supple, p24– p29.
- Bianchi, J; Mahoney, K; Nugent, L; Kenn, D. A fresh way to treat venous leg ulcers with measured compression. Br J Community Nursing 2013; 18(4), Suppl, p34–p40.
- Nugent, L. Juxta CURESTM: compression for healing venous ulcers. Br J Community Nursing, 2013; 18(5), p40–p45.
- 11) Ellen Kuijper-Kuip, Skin and edematherapist MediSkin Total Skin Care; Jeanette Muldoon, Activa Healthcare Ltd., L&R UK. Meeting the practical and conomic challenges of managing skin and wounds using self-care as an option for patients with lymphedema. Annual Meeting of the European Wound Management Association (EWMA), Amsterdam, 3–5 May 2017.